

Sanitary RTDs and Temperature Transmitters

- Modular components provide maximum configuration flexibility
- Unique element-to-housing design eliminates exposed threads, lowers profile
- All stainless steel construction with O-ring seals for maximum corrosion and moisture protection
- NIST traceable with certifications

Anderson Instrument's electronic temperature sensors combine our industry proven, all stainless steel construction with modular components. Interchangeable RTD elements, wiring heads, transmitter modules and digital displays can be individually selected. Components can be factory or field assembled in the optimum configuration for any application. To further facilitate adaptability, our RTD's are Form No. AIC5001P © 3/99 Rev. 6/06

offered with the widest selection of sanitary clamp, thermowell and flush-mount fittings available. Our temperature transmitters are available in analog, HART "SMART" and Foundation Fieldbus versions. These modules can be factory or field installed in any wiring head or panel mounted remotely from the RTD element allowing for greater flexibility. Ordering information, technical specifications and dimensional drawings are included herein.



ANDERSON INSTRUMENT CO., INC • 156 AURIESVILLE RD. • FULTONVILLE, NY 12072 • USA • 800-833-0081 • FAX 518-922-8997 ANDERSON INSTRUMENT CO. LP • 400 BRITANNIA RD. EAST, UNIT 1 • MISSISSAUGA, ONTARIO L4Z 1X9 • CANADA • 905-568-1440 • FAX 905-568-1652 NEGELE INDUSTRIELEKTRONIK GmbH (A Division of Anderson) • RAIFFEISENWEG 7 • D-87743 EGG A. D. GÜNZ • GERMANY • +49 (0) 8333/9204-0 • FAX +49 (0) 833/9204-0 • FAX +49 (0) 833/9204-0

Sanitary RTD's

Anderson RTD sensors are 100 ohm, 3-wire, DIN standard elements designed for direct immersion in sanitary applications or in any of a wide variety of thermowells. Sensors are available in single or dual element configurations. Single element styles may be specified with factory sealed, shielded cables up to 200 feet in length, or in our unique modular design. The modular elements can be mated with a standard wiring head for analog or "smart" transmitter applications, with or without an integral display. Also available is a mini wiring head for stand-alone RTD applications, optionally available with a new mini (4-20mA) transmitter module. All dual element sensors are supplied in the modular configuration. All sensors feature completely sealed internals for maximum moisture and vibration resistance. They provide the fastest possible response characteristics due to our unique method of internal element attachment which eliminates all air and non-metallic materials between the element and the process material being monitored.

These sensors are constructed entirely of 316L grade stainless steel and all product contact surfaces are electropolished to an Ra max. of 8 micro-inches (0.2 microns). All elements are provided with a permanently engraved stainless steel tag and a certificate of calibration.

- All stainless steel with no exposed threads
- · Compact, low in profile
- Field serviceable replaceable elements

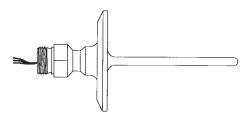


RTD Elements

General:	100 ohm, 3-wire sensors which conform to DIN standards. Single element standard; dual element optional	Response: Span: Low End:	2.5 to 3 seconds for 63% step change 400°F (221°C) maximum -50°F (-45°C) minimum
Coefficient:	.00385 ohms/ohm/Deg. C	High End:	350°F (180°C) maximum
Accuracy:	Conforms to ASTM E1137-B and IEC-751B;	Material:	316 "L" Stainless Steel wettable parts
	0.10% (0.26°C) at ice point	Surface Finish:	8 micro-inch R _a electropolished
	0.18% (0.66°C) at 100°C		32 micro-inch R _a (thermowell fittings)
	0.21% (1.0°C) at 180°C	Fitting Styles:	All standard sanitary clamp styles, including
Probe Diameters:	1/4" standard for sanitary clamp styles		fractional clamps and mini thermowell styles;
	(1"-4") single or dual element.		Refer to ordering matrix for details
	5/32" standard for direct mount, clamp styles	Standards:	Designed and manufactured to sound engineering
	(1/2" - 3/4") clamp and "mini wells"		practices in accordance with Article 3.3 of
	single element only		the PED 97/23/EC.
	Other diameters available for thermowell		
	installation		

Wiring Heads

General:	The wiring heads are designed to accept any type of RTD element, but offers the cleanest package when coupled with Anderson "no exposed thread" RTD's, which provide an O-ring seal against the housing.	Surface Finish: Dimensions: Penetrations:	32 micro-inch R _a max. Standard: 3.15" O.D. X 2.75" L Mini head: 2.0" O.D. X 2.3 L (2) at 1/2" - 14 NPT female; (1) centered in bottom plate; (1) in side beneath cap rim.
Material:	304 Stainless Steel	Cable "Grip": Ratings:	Optional NEMA 4X "Hubbel" style connector, supplied when pre-wired cable is specified. NEMA 4X; IP-66



Temperature Transmitters

Temperature transmitters are available in three (3) styles to provide maximum application flexibility. Analog (4-20mA) modules are available in a standard size for mounting in our standard wiring head, or for remote mounting in a control panel. A new "mini" transmitter comes pre-mounted in our "mini" head, providing the world's smallest, all stainless steel transmitter/ sensor assembly. Finally, "SMART" HART and Foundation Fieldbus modules are also available for use with our standard wiring head. Any standard head with a transmitter module is also available with a loop-powered display as an option, providing local indication in degrees (F or C), milliamps, or percent output. The FFB transmitter module is available with a digital display. The standard wiring head can be oriented vertically or horizontally to simplify wiring and optimize viewing angle. The result is a competitively priced transmitter which is:

- Modular field replaceable/upgradeable components.
- All stainless steel with no exposed threads
- Compact, low in profile

All prewired element/transmitter assemblies are factory calibrated and shipped with NIST traceable certifications.

Specifications

Analog Transmitter Module (Standard or "Mini")

Input:	3-wire, 100 ohm, DIN standard curve	Zero Adjustment:	"Pot" adjustable to $\pm 15^{\circ}C$ ($\pm 25^{\circ}F$) typical
	(.00385 ohms/ohm/°C)	Span Adjustment:	"Pot" adjustable over a 15°C (25°F) range
Output:	2-wire, 4-20 mA analog		minimum
Power Supply:	12 to 40 Volts d.c. loop power required.	AGENCY APPRO	VALS
Power Supply Effect:	Less than 0.0125% of full scale output/volt.	Electromagnetic Cor	npatibility (EMC):
Accuracy:	0.1% of calibrated span, linearized.	Mini Only:	CE Compliant (Accuracy de-rated up to 0.2%
Min/Max. Span:	50°C or F / 180°C, 300°F		in 226 - 250 MHz and 0.7% in 508 - 533MHz,
Min/Max. Low End:	0°C or F / 100°C or F		3V/M RF Field).
Min/Max. High End:	50°C or F / 180°C, 350°F	Std. Only:	CE Compliant (Accuracy de-rated up to 4% in
Wiring Connections:	Screw terminals with #3 screws.		200 - 300 MHz 3V/M RF Field).
	(removable screw terminal connectors for Mini)	Hazardous Location	s: (Mini Only) Meets UL requirements for Class 1,
Isolation:	Non-isolated.		Div. 1&2; Groups A-D for intrinsically safe
Burn-Out:	Upscale (factory standard)		apparatus when installed with barrier as
	Downscale (consult factory)		required in control drawing provided in manual.

SMART (HART) Transmitter Module

Input:	3-wire, 100 ohm, DIN standard curve (.00385 ohms/ohm/°C)	AGENCY APPROVA Electromagnetic Comp	
Output:	4-20 mA, linear with temperature; Digital output signal superimposed on 4-20mA signal; "HART" compliant	á	CE Compliant (for optional LCD only, display accuracy de-rated up to 2% in 150 - 180 MHz and 230 - 350MHz, 10V/M RF Field).
Isolation:	Input/Output isolated to 500V rms (707V p-p)	Hazardous Locations:	Meets UL requirements for Class 1, Div. 1&2; Groups A-D for intrinsically safe apparatus
Accuracy:	± 0.1% of upper range limit (URL); includes non-linearity, and hysteresis		when installed with barrier as required in control drawing provided
Stability:	0.1°C per 6 months	Ambient Limits:	-18 to 50°C
Min/Max. Span:	6:1 turndown (38°C) / 230°C	Ambient Effects:	±0.13°C per 28°C temperature change
Maximum Range:	-50 to 180°C	Storage Temperature:	-40 to 65°C
Power Required:	14-40 VDC external loop power	Humidity:	0-100% RH
	(unregulated)	Vibration Effects:	Withstands 2g at 10-60 Hz
Power Supply Effect:	Less than 0.005% of span per Volt	Failure Mode:	Field selectable, High or Low
Max. Loop Resistance:	(Supply Voltage - 14) X 40 = Ohms	Warranty:	Two Years

Loop Powered Display Module

General: The display module provides a local display of temperature (°F or °C) or output value (milliamps or percent). It mounts in the cap of our standard wiring head and is powered by the loop power supply. It is designed to be easily added to any unit in the field or can be specified initially with any unit or transmitter.

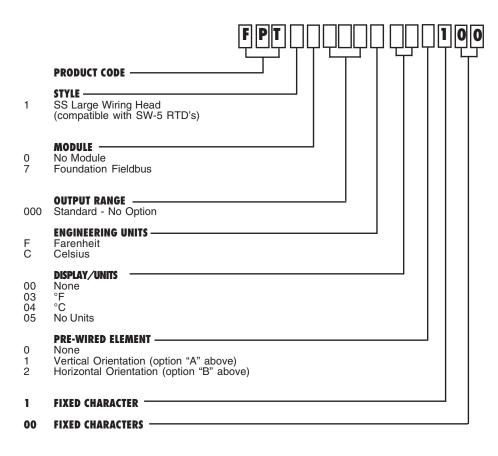
Digits:	3-1/2 digits
Digit Size:	.5" High
Туре:	LCD
Mounting:	Integral to cap; field replaceable/upgradeable
Units of Display:	4-20mA; 0-100%; Degrees C; Degrees F
	(0-199.9°F max) factory set, or 0-300 F.
Accuracy:	±0.2% of scale
Loop Resistance:	Adds less than 250 ohms.

Specifications

SMART (Foundation Fieldbus) Transmitter Module

Input:	3-wire, 100 ohm, DIN standard curve (.00385 ohms/ohm/°C)	AGENCY APPROVALS Electromagnetic Compatibility (EMC):	
Communication:	Foundation Fieldbus H1 (31.25kb/s) Bus-powered, 2 terminals		Transmitter has been tested and complies with IEC 61326 Industrial Location
	3 screw terminals with #3 screws	Hazardous Locations:	Meets UL requirements for Class 1, Div. 1&2; Groups A-D for intrinsically safe apparatus when installed with barrier as required in control drawing provided
Accuracy:	± 0.1% of URL (module only) ± 0.2% of URL (module and RTD)	Conformance/	ITK Conformance Test (Passed)
Stability: Maximum Range: Power Requirements: Power Supply Effect:	0.1°C per 6 months -50 to 180°C 9-32 VDC (19 mA typical.) Less than 0.005% of span per Volt	Interoperability Tests:	Foundation Fieldbus Interoperability (Passed) DeltaV Interoperability (Passed) Rockwell Automation Linking Device Interoperability (Passed)
Fieldbus Display:	Optional 4-digit display	Ambient Limits: Ambient Effects: Storage Temperature: Humidity: Warranty:	-18 to 50°C ±0.13°C per 28°C temperature change -40 to 65°C 0-100% RH Two Years

Ordering Information



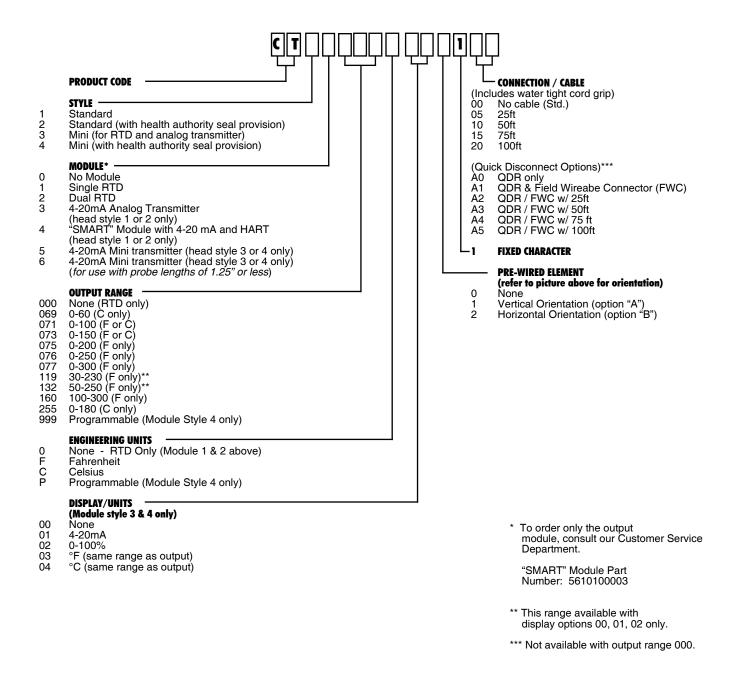
Pharmaceutical RTD's

1 2	Sealed Cable w/Strain Relief Sealed Cable w/male 1/2" NPT & Strain Relief
5	6" leads for use with wiring head (see CT matrix)
1 2	ELEMENT TYPE 100 ohm Single (DIN stnd.) 100 ohm Dual (DIN stnd.) (available w/wiring style #5 only)
002-013 002-037 004-037 005-049 006-049 007-053 008-065 010-031 011-730 012-044 013-049 016-031 017-730 018-044 019-049 027-044 028-056 029-056 030-060 032-033 033-049 062-139 064-187 083-137 084-089 088-000 089-000	FITTING PROBE LENGTH/(STANDARD DIAMETER) ^J 1/2" Tri-Clamp* 1-1/8" (.156"; Single Element Only) 3/4" Tri-Clamp 1-1/4" (.156" Single; .250" Dual) 3/4" Tri-Clamp 2-3/4" (.156" Single; .250" Dual) 1-1/2" Tri-Clamp 2-3/4" (.250" Single or Dual) 2" Tri-Clamp 3-1/2" (.250" Single or Dual) 2" APC "K" 2-3/8" (.250" Single or Dual) 2" APC "K" 2-3/8" (.250" Single or Dual) 2" APC "K" 3-3/16" (.250" Single or Dual) 2" APC "K" 3-3/16" (.250" Single or Dual) 2" Cherry-Burrell "I" 2-3/8" (.250" Single or Dual) 2" Cherry-Burrell "I" 2-3/8" (.250" Single or Dual) 2" Cherry-Burrell "I" 3-3/16" (.250" Single or Dual) 2" Cherry-Burrell "I" 3-3/16" (.250" Single or Dual) 2" Cherry-Burrell "I" 3-1/2" <t< td=""></t<>
0	FIXED CHARACTER
0 1 3	CABLE TYPE No Cable Required (Wiring style #5) 4 conductor PVC w/Strain Relief (Standard with wiring style #1 or #2) 3 conductor (red, red, white), White Teflon® Jacket (FEP) (available with wiring style #1 or #2 only) CABLE LENGTH
00 01 05 10 15 20 21 22 23	No Cable (wiring style #5 above) 5' (Standard with wiring style #2) 25' (Standard with wiring style #1) 50' 75' 100' 125' 150' 150'

23 175' 24 200'

* Recommended for "short outlet T" applications. (BPE dimensions)

Modular Wiring Heads for RTD's and Transmitters

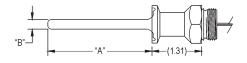


RTD Fitting Styles and Sizes

1/2" & 3/4" TRI-CLAMP STYLE

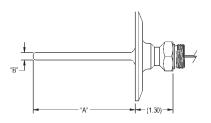
DESCRIPTION	"A" DIM.	"B" DIM.
1/2" TRI-CLAMP	1-1/8"	5/32" DIA.
3/4" TRI-CLAMP	2-3/4"	5/32" DIA.
3/4" TRI-CLAMP	2-3/4"	1/4" DIA.*
3/4" TRI-CLAMP	1-1/4"	5/32" DIA.
3/4" TRI-CLAMP	1-1/4"	1/4" DIA.*

* Dual element

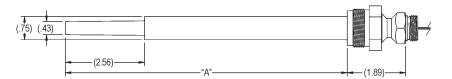


1-1/2" - 4" TRI-CLAMP STYLES

DESCRIPTION	"A" DIM.	"B" DIM.
1-1/2" TRI-CLAMP	2-3/4"	1/4" DIA.
2" TRI-CLAMP	3-1/2"	1/4" DIA.
2-1/2" TRI-CLAMP	3-1/2"	1/4" DIA.
3" TRI-CLAMP	3-3/4"	1/4" DIA.
4" TRI-CLAMP	4-1/2"	1/4" DIA.



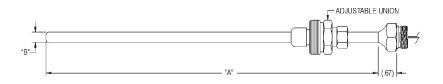
WELL STYLES		
DESCRIPTION "A" DIM		
41247 WELL	9-1/8"	
41279 WELL	12-1/8"	



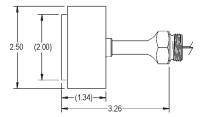
E-1 & E-3 STYLES

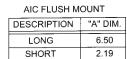
"A" DIM.	"B" DIM.
12"	1/4" DIA.
18"	3/8" DIA.
12"	1/4" DIA.
18"	3/8" DIA.
	12" 18" 12"

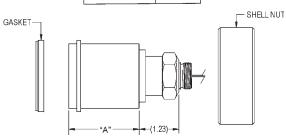




TAYLOR FLUSH MOUNT



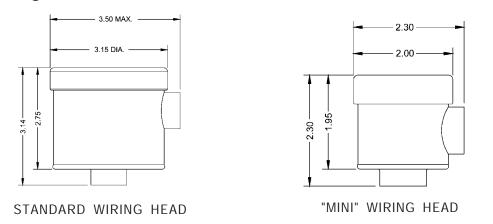




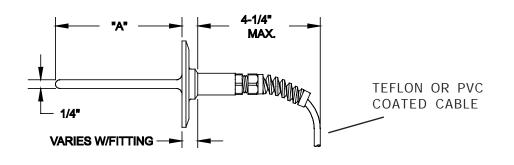
Special "A" dimension available upon request.

Dimensional Drawings

Modular Wiring Heads



Sealed Cable RTD



Ordering Examples

- 1. Pharmaceutical Series RTD, single element, 50' sealed cable with strain relief, 1.5" tri-clamp fitting. Model #: SW110040370110
- Pharmaceutical Series RTD, dual element, with wiring head, 2" tri-clamp fitting. Model #'s: SW520050490000 (RTD) CT320000001100 (wiring head)
- 3. Analog (4-20mA) temperature transmitter, 0-150°C range, 0-100% display, with pre-wired RTD, Pharmaceutical Series with thermowell fitting for 6" insertion, 1/4" diameter, 1/2" NPT. Horizontal mount wiring head.

Model #'s: SW510840890000 (RTD) CT13073C022100 (wiring head with transmitter)

4. Smart (4-20mA with HART) temperature transmitter, field programmable range, no display, with pre-wired RTD, Pharmaceutical Series with 1.5" tri-clamp fitting. Vertical mount wiring head with 25' pre-wired cable.

Model #'s: SW510040370000 (RTD) CT14999P001105 (wiring head with transmitter)



ANDERSON INSTRUMENT CO., INC • 156 AURIESVILLE RD. • FULTONVILLE, NY 12072 • USA • 800-833-0081 • FAX 518-922-8997 ANDERSON INSTRUMENT CO. LP • 400 BRITANNIA RD. EAST, UNIT 1 • MISSISSAUGA, ONTARIO L4Z 1X9 • CANADA • 905-568-1440 • FAX 905-568-1652 NEGELE INDUSTRIEELEKTRONIK GmbH (A Division of Anderson) • RAIFFEISENWEG 7 • D-87743 EGG A. D. GÜNZ • GERMANY • +49 (0) 8333/9204-0 • FAX +49 (0) 833/9204-0 • FAX +49 (0) 83/9204-0 • FAX +49 (0) 83/9204-0 • FAX +49 (0) 83/9204-0 • FAX +49 (0) 8